

TECHNICAL For the alienDVR range

Page 1 of 2

How To:

Control 10 devices over the Internet with just one small box, called... the Video Bridge



The Video Bridge is a single channel video server and much more! By installing the Bridge at a remote site with an internet connection and power, you are able to view and control a number of devices attached to it via the Internet.

Its main function is a Video Server to stream real-time D1 resolution images from a connected analogue CCTV camera back to the user on their laptop, PC or even their mobile phone.

Its alarm input allows the Bridge to be set up to fire off an email alert to a user with snapshots from the camera, if a connected alarm such as a PIR or break beam is activated.

Audio from the camera can also be fed back allowing the remote user to hear what is happening as well as see what is going on.

RS232 capability means a device such as the VoiceOff loudspeaker device allows the remote user to talkback to a visitor to warn them off or even give further instructions.

RS485 allows the remote user to control the camera's movement if it has Pan-Tilt-Zoom capabilities or even control the superb Kontrol&Kommand module, which has up to 8 separate timed relays to control a whole range of equipment from heating to lighting to automatic gates.

SPECIFICATION

D1 resolution

Real-time Video

Email server built in

Relay Output built in

1 x Video input

1 x Audio Input

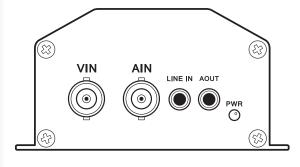
Software - Internet Explorer or Client provided

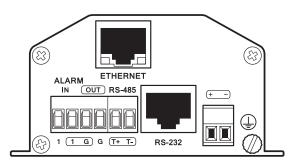
RJ45 10/100 Base Ethernet Networks

TCP/IP Protocol

100mm x 80 x 40mm

Connections





Please Note

These "Technical Tips" help sheets aim to answer commonly asked questions in a concise and informative manner - they are for advice & guidance only and do not replace any of the manuals or other literature supplied with our products.

Last edited:

04/07/2014





For the alienDVR range

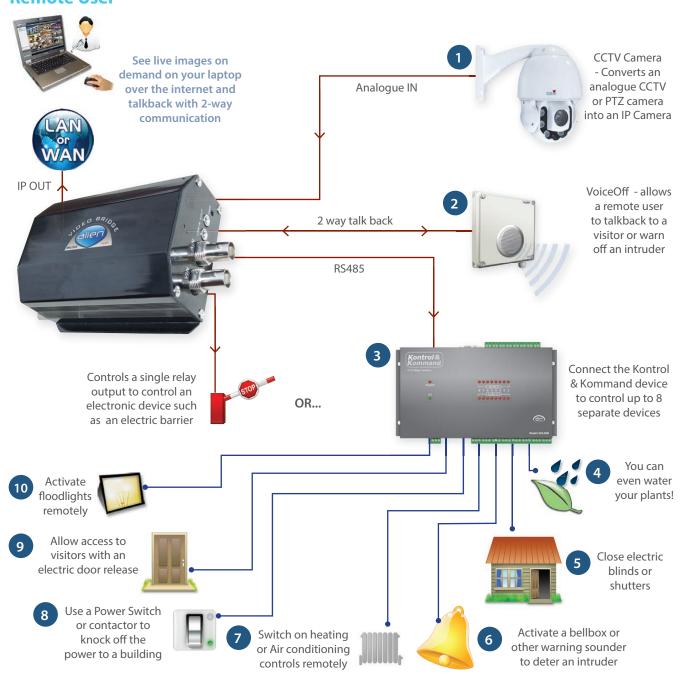
215

Page 1 of 2

How To:

Control 10 devices over the Internet with just one small box, called... the Video Bridge

Remote User



Please Note

These "Technical Tips" help sheets aim to answer commonly asked questions in a concise and informative manner - they are for advice & guidance only and do not replace any of the manuals or other literature supplied with our products.

Last edited: 04/07/2014

